Communicative rotary actuator for zone valves

- Nominal voltage AC/DC 24 V
- Snap-assembly of the actuator
- Flow setting variable
- · Communication via Belimo MP-Bus



Technical data			
Electrical data	Nominal voltage	AC/DC 24 V	
	Nominal voltage frequency	50/60 Hz	
	Nominal voltage range	AC 19.228.8 V / DC 21.628.8 V	
	Power consumption in operation	0.6 W	
	Power consumption in rest position	0.4 W	
	Power consumption for wire sizing	1.1 VA	
	Connection supply / control	Cable 1 m, 3 x 0.75 mm ²	
	Parallel operation	Yes (note the performance data)	
Functional data	Torque motor	1 Nm	
	Positioning signal Y	via BELIMO MP-Bus	
	Manual override	With actuator (clicked out) adjustable	
	Running time motor	75 s / 90°	
	Sound power level motor	35 dB(A)	
	Position indication	Yes	
	Flow setting	see product features	
Safety	Protection class IEC/EN	III Safety extra-low voltage	
	Degree of protection IEC/EN	IP40	
	EMC	CE according to 2004/108/EC	
	Certification IEC/EN	IEC/EN 60730-1 and IEC/EN 60730-2-14	
	Mode of operation	Type 1	
	Rated impulse voltage supply / control	0.8 kV	
	Control pollution degree	3	
	Ambient temperature	1040°C	
	Non-operating temperature	-750°C	
	Ambient humidity	95% r.h., non-condensing	

Technical data sheet

Safety notes



Weight

Maintenance

Weight

• This device has been designed for use in stationary heating, ventilation and air conditioning systems and must not be used outside the specified field of application, especially in aircraft or in any other airborne means of transport.

0.21 kg

Maintenance-free

- Only authorised specialists may carry out installation. All applicable legal or institutional installation regulations must be complied during installation.
- The device may only be opened at the manufacturer's site. It does not contain any parts that can be replaced or repaired by the user.
- · Cables must not be removed from the device.
- The device contains electrical and electronic components and must not be disposed
 of as household refuse. All locally valid regulations and requirements must be
 observed.

Zone rotary actuator, communicative, AC/DC 24 V, 1 Nm, Communication via Belimo MP-Bus



Product features

Mode of operation

The actuator receives its digital positioning signal from the higher level controller via the MP-Bus and drives to the position defined. Connection U serves as communication interface and does not supply an analogue measuring voltage.

Note: Neither a conventional operation with a standard signal nor a parametrisation of signals (e.g. running time) is possible. With the parameterising devices a functional check can be executed and the MP adress can be assigned.

Simple direct mounting Tool-free snap assembly.

The actuator can be plugged on the valve by hand (Caution! Just vertical movements). Pins must match the holes on the flange.

The mounting orientation in relation to the valve can be selected in 180° increments. (Possible two times)

Manual override

Click out the actuator and rotate the valve stem with the help of the actuator.

High functional reliability

The actuator is overload protected, requires no limit switches in intermediate positions and automatically stops when the end stop is reached (at rest).

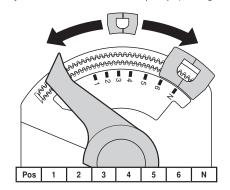
Adjustable angle of rotation

The angle of rotation of the actuator can be changed by clip in 2.5° increments. This is used to set the maximum flow rate of the valve.

kv setting

Adjustable kv-values (C2..Q- \dots) / \dot{V} max-values (C2..QP (T) - \dots) are given in the respective zone valve data sheets.

2-way valve: Remove end stop clip and place at desired position. 3-way valve: Remove end stop clip (change-over application).



Accessories

Description	Туре
Gateway MP for BACnet MS/TP, AC/DC 24 V	UK24BAC
Gateway MP to Modbus RTU, AC/DC 24 V	UK24MOD
Gateway MP to LonWorks, AC/DC 24 V, LonMark certified	UK24LON
Description	Туре
Connection cable 5 m, A: RJ11 6/4, B: Free wire end, To ZTH/ZIP-USB-MP	ZK2-GEN
Connecting board MP bus suitable for wiring boxes EXT-WR-FPMP	ZFP2-MP
MP-Bus power supply for MP actuators, AC 230/24V for local power supply	ZN230-24MP
Description	Туре
Spindle extension CQ, for cooling applications only	ZCQ-E
Housing cover white	ZCQ-W
Description	Туре
Service Tool, for MF/MP/Modbus/LonWorks actuators and VAV-Controller	ZTH EU
Belimo PC-Tool, software for adjustments and diagnostics	MFT-P
Adapter to Service Tool ZTH	MFT-C
	Gateway MP for BACnet MS/TP, AC/DC 24 V Gateway MP to Modbus RTU, AC/DC 24 V Gateway MP to LonWorks, AC/DC 24 V, LonMark certified Description Connection cable 5 m, A: RJ11 6/4, B: Free wire end, To ZTH/ZIP-USB-MP Connecting board MP bus suitable for wiring boxes EXT-WR-FPMP MP-Bus power supply for MP actuators, AC 230/24V for local power supply Description Spindle extension CQ, for cooling applications only Housing cover white Description Service Tool, for MF/MP/Modbus/LonWorks actuators and VAV-Controller Belimo PC-Tool, software for adjustments and diagnostics



Electrical installation

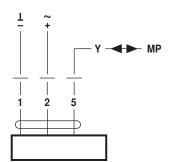


Notes

- · Connection via safety isolating transformer.
- Parallel connection of other actuators possible. Observe the performance data.

Wiring diagrams

AC/DC 24 V, MPL



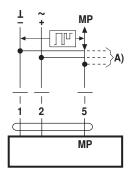
Cable colours:

- 1 = black
- 2 = red
- 5 = orange

Functions

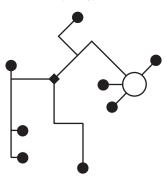
Functions when operated on MP-Bus

Connection on the MP-Bus



A) more actuators (max.8)

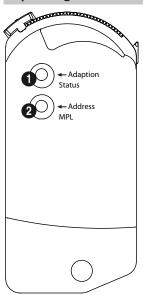
Network topology



There are no restrictions for the network topology (star, ring, tree or mixed forms are permitted). Supply and communication in one and the same 3-wire cable

- · no shielding or twisting necessary
- · no terminating resistors required

Operating controls and indicators



1 Push-button and LED display yellow

On: Angle of rotation adaptation active

Press button: Triggers angle of rotation adaptation, followed by standard mode

2 Push-button and LED display green

Off: No power supply or no MP-Bus level On: Power supply and MP-Bus level OK

Flickering: MP communication active

Flashing: Depiction of MP address (Command from MP master)
– continuous: No MP address set

- with breaks: Pulse in accordance with MP address (e.g. 5 = MP5)

Press button: Confirmation of addressing

Zone rotary actuator, communicative, AC/DC 24 V, 1 Nm, Communication via Belimo MP-Bus



Installation notes

Maintenance

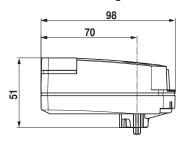
Ball valves and rotary actuators are maintenance-free.

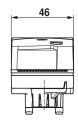
In the event of any service work on the final controlling device, it is essential to isolate the rotary actuator from the power supply (by unplugging the electrical cable). Any pumps in the part of the piping system concerned must also be switched off and the appropriate slide valves closed (allow everything to cool down first if necessary and reduce the system pressure to ambient pressure level).

The system must not be returned to service until the ball valve and the rotary actuator have been properly reassembled in accordance with the instructions and the pipeline has been refilled in the proper manner.

Dimensions [mm]

Dimensional drawings





Further documentation

- · Overview MP Cooperation Partners
- · Tool connections
- · Overview Valve-actuator combinations
- Data sheet for zone valves
- · Installation instruction for zone valves and actuators
- · General notes for project planning